

SPECIFICATION - Applies to all landscape operations. Health and Safety considerations are as the Bloor Homes Trade Specifications. *distances may vary according to requirements. 1.2 Soft Landscaping Considerations All soft landscaping should be carried out by specialist landscape sub-contractor who is either British Association of Landscape Industries (BALI) accredited or can Plants required for hedging or massing must be uniform in every respect. Establishment (CPSE) and handling of trees to the most current BS 8545. 1.3 Tendering and Implementation **2 RETENTION OF EXISTING TREES AND HEDGEROWS**

The following specification is in-line with the Trades Specification, however where there are specific requirements, these notes take precedence over the general guidance

The Site Manager should possess and distribute information to the relevant contractors regarding all underground services, engineering, drainage, lighting and ecological constraints and current proposed landscaping prior to external works and landscaping operations. Tree and hedgerow protection, subsoil cultivation, topsoiling and levelling/grading operations outlined below are the responsibility of the Site Agent unless stated

Trees in hard surfaces will require engineered tree pits which will require construction when surfaces and service routes are being installed. Reference should be made to Where tree pits are within 5m of roads and services, and within 3m of other paved surfaces* a linear root barrier is to be installed in accordance with the manufacturer's instructions. The barrier should be as near as possible to the surface or service route to be protected to provide as much rooting area as possible for the tree.

All plants shall conform to the specification details shown on this drawing, which are taken from the National Plant Specification, and must be well rooted, healthy stock. Plants must be in accordance with the relevant section of the current BS 3936 Nursey Stock Specification, and trees to the most current BS 8545 Trees: From Nursery to Supplying nurseries shall be registered under the HTA Nursery Certification Scheme.

All plants shall be packed, transported and handled in accordance with the Code of Practice for Plant Handling as produced by the Committee for Plant Supply and Any variance from the specification stated on each landscape drawing may result in a request to replace planting, at the contractors expense.

Landscape Contractors are required to tender and implement as per the schedule and specification.

It is recognised that there are seasonal variations in plant availability and so it may be necessary for plant specifications to be revised. However any substitutions should be with a suitable alternative of comparable size to meet the schedule requirements, and should be approved by the Bloor Homes Landscape Design/ Commercial

All landscape implementation will be audited. Plant material not approved will be rejected and replaced at the Landscape Contractor's own expense, as stated in 1.2. The site should be found in a condition as described in the Ground Workers' Trade Specification document which includes the removal of all builder's debris and the

Precautions must be taken to ensure that trees and hedges shown for retention remain undisturbed with roots and branches protected with robust barriers in accordance with the most current BS 5837 Trees in Relation to Design, Demolition and Construction. Any tree surgery work should be in accordance with the most current BS 3998 Recommendation for Tree Work and must comply with any Conservation Area, Tree Preservation Orders or specific planning conditions where appropriate.

3 PRE-PLANTING AND PRE-TURFING GROUND PREPARATION (Groundworking)

3.1 Subsoil Cultivation Prior to any topsoiling all subsoil should be thoroughly 'ripped' to relieve compaction using suitable machinery, or by hand in confined areas or in proximity to existing 3.2 Imported and Stored Topsoil

Wherever possible store and re-spread existing topsoil to POS areas to encourage re-generation of localised native species Topsoil, all topsoiling and soil storage operations are to be carried out in accordance with the current BS 3882 Specification for Topsoil. Topsoil spreading should be carried out to the depths shown below and all topsoiled areas should be cleared of all extraneous matter such as perennial weeds, plastic, wood, metal and stones greater than 50mm in any dimension which should be removed from site to a licensing facility.

Minimum depths of topsoil after firming and of subsoil cultivation to be achieved: Type of Soft Landscaping Topsoil Depth Depth of subsoil to be broken up Planted areas* 300mm

Grass Areas 150mm 150mm * Remove extraneous matter within cultivated subsoil above 75mm in any dimension

In final grading operations finished soil levels adjacent to buildings are to be 150mm below damp proof course. For planted areas where 75mm depth bark mulch is specified the soil should be graded down towards adjacent paved or grass surfaces to 90mm below the paving or grass. This allows for full depth of bark mulch with 15mm clearance. For turfed areas final soil levels should be 10mm above the adjacent paving ready to receive the turf and for seeded areas at least 30mm above.

Only where necessary, because significant weed growth has started to establish, treat existing weeds with a non-residual based, herbicide and allow a suitable period as recommended by the manufacturer for this to take effect. Herbicide should be used strictly in accordance with The Pesticides Act 1999 (or otherwise updated/superseded legislation), according to manufacturer's instructions and only by qualified staff. Use products that are approved by the Soil Association. Remove small amounts of weed growth within shrub beds by hand at time of planting.

4 PLANTING 4.1 Ground Preparation

Planting shall not be carried out when the ground is waterlogged, frost-bound or during periods of cold drying winds.

All planting, seeding and turfing operations are to be in accordance with latest BS 4428 Code of Practice for General Landscape Operations. A general purpose organic slow release fertilizer at the rate of $100g/m^2$ is to be incorporated into the top 150mm of topsoil during final cultivations.

Shrubs and hedges are to be set out as shown on the drawing at the specified densities and centres. The operatives carrying out the works should be able to interpret Ornamental hedges are to be planted in a single row unless otherwise stated.

Trees are to be planted in the positions shown on the drawing ensuring that they are at the correct distances from adjacent buildings and 1.5m from drainage runs. It is imperative that trees are planted with the correct species and location as specified in the drawings in accordance with the NHBC Standards Chapter 4.2, or the LABC It is the contractor's responsibility to ensure that all underground services have been located and identified in advance of tree pit excavation to avoid damage to any underground services or cables.

Bare rooted and root balled stock to be planted between mid-November and end-February. Planting pit sizes should be relative to the container size or root ball of the plant and shall be sufficiently large enough to accommodate the plants without root damage and to allow for backfill of topsoil and planting compost All ornamental hedgerow/ boundary plants are to be 'topped' cut to form a level hedge across each section of new hedging.

Plants are to be pit planted into the prepared soil incorporating peat free tree and shrub compost in quantities shown below, and firmed in. Quantities of peat free tree and shrub planting compost: 2-3L Shrubs and Herbaceous 3 Litres 5-10L Shrubs 5 Litres

25L Specimens 20 Litres plus 100g/m² organic slow release fertiliser and 150ml mycorrhizal dressing such as 'Rootgrow'

10 Litres

All trees and shrubs are to be watered thoroughly, to full ground capacity, immediately after planting and before the application of mulch. The landscape contractor shall allow for provision of all equipment to complete this initial watering, using water supply point as directed on site.

Tree planting operations should be in accordance with part 10 of the current BS 8545 Trees from Nursery to Independence in the Landscape. Tree pits are to be excavated to a minimum of 1m X 1m X 600mm with the sides well scarified to prevent smearing, the base of tree pits are to remain undisturbed and should only be broken up if there is a drainage problem and/or soil pan. If conditions make drainage necessary this should be provided away from the tree, with the base of the pit sloped to direct water into a drainage pipe.

Backfill of tree pits should be in layers of 150mm at a time starting with subsoil followed by layers of topsoil with compost etc. as shown above. Root flare of the newly planted tree should be clearly visible at the soil surface. It should not be buried by excess soil or by mulch. Ensure trees in hard surfaces and in restricted areas are planted in accordance with the appropriate tree planting detail with sufficient volumes of tree soil. All trees are to be watered thoroughly, immediately after planting. The landscape contractor shall allow for provision of all equipment to complete this initial

watering, using water supply point as directed on site. Each tree is to receive at least 30 gallons when watered. All trees up to and including selected standards are to be supported with single 75mm diameter stake.

Stakes are to be securely driven into the ground prior to planting to a height above ground that is one third of the height above ground of the tree when planted to allow free movement of the crown. Secure street trees to cross-brace with an adjustable plastic / rubber tie with spacer and buckle (buckle end to be nailed to stake). Each tree should be fitted with a tree irrigation/aeration system unit fitted to fully surround the root ball in accordance with the details. Refer to specific tree planting Linear root barriers where required should be installed as near to the surface or service route to be protected as possible to provide as much rooting area for the trees as possible. Ensure that there are no sharp objects close to either side of the barrier and that the top edge of the root barrier remains 10mm above the surface on the tree side with no growing medium over the top of the barrier. Overlapping ends should be joined by taping both sides with jointing tape.

All trees and shrubs are to be watered thoroughly, to full ground capacity, immediately after planting and before the application of mulch. The landscape contractor shall allow for provision of all equipment to complete this initial watering, using water supply point as directed on site. Ensure the area to be mulched is entirely free from annual and perennial weeds and has been watered prior to applying an even spread of mulch to planting areas to

Unless instructed otherwise apply good quality bark mulch to a depth of 75mm to planting beds, hedgerows and tree stations. Where stone mulch is requested by the regional office apply 40mm of stone over Plantex Geotextile membrane or equivalent pegging down with metal pegs. Finished soil levels adjacent to buildings are to be 150mm below damp proof course. For planted areas where 75mm depth bark mulch is specified the soil should be graded down to adjacent paved or grass surfaces to 90mm below the paving or grass. This allows for full depth of bark mulch with 15mm clearance. Where 40mm depth stone mulch is specified with geo-textile membrane grade to 55mm below paving or grass within 500mm. Finished mulch levels should be no higher than 15mm below adjacent pavement or grass levels to avoid any spillages.

5.1 Turf Preparation

The area to be turfed shall be cultivated to a minimum depth of 150mm removing all weeds, debris and stones over 25mm diameter which should be placed in waste skips provided or as directed by the site manager. The surface shall be raked to smooth flowing contours with a fine tilth, incorporating pre-turfing fertiliser at 50 g/m². Turf shall be supplied in accordance with the most current BS 3969 Recommendations for Turf for General Purposes.

Turf shall be cultivated high grade turf well rooted seeded turf free from stones, weeds and course grasses. It shall be close textured, green in colour and be sufficiently fibrous to withstand handling. Turf rolls shall be regular in shape, 300mm wide and of uniform thickness (minimum 25mm). The grass shall be closely mown and shall not Turf shall be stacked in piles of up to 1 metre. It shall not be laid in frosty or waterlogged conditions and shall not be stacked in rolls for more than three days. Any turf deemed to be substandard shall be replaced at the landscape sub-contractors cost.

Turfing operations shall be in accordance with the most current BS 4428. Turf should be laid when weather conditions are suitable and not during exceptionally frosty or dry weather conditions.

Turf is to be laid with staggered joints, well butted together, and in firm contact with the soil working from planks positioned on turves already laid. At no time should The turf shall be watered immediately on completion. The landscape contractor shall allow for provision of all equipment to complete this initial watering, using water Any unevenness shall be made good by lifting the turf and adjusting the levels. Should shrinkage occur, fine topsoil shall be brushed into the joints.

Where trees are planted in turfed areas a 750mm diameter circle around each tree is to be kept clear of turf. The area to be seeded shall be cultivated to a minimum depth of 150mm removing all weeds, debris and stones over 25mm diameter which should be placed in waste skips or as directed by the site manager. The surface shall be raked to smooth flowing contours with a fine tilth, incorporating pre-seeding fertiliser at 50 g/m² unless

All Grass seed shall be sown in March / April or September during calm weather conditions and not when the ground is frost bound or waterlogged. Seed shall be sown in two equal sowings in traverse directions at 35g/m² total unless otherwise stated. After sowing the contractor shall lightly rake the seed into intimate contact with the soil.

applications may vary but are likely to be carried out in early spring or late autumn. If an annual nurse seed mix is specified this is to be sown at 2g/m² plus the specified wildflower seed rate. After sowing lightly rake the seed into intimate contact with the soil. The landscape contractor shall maintain all none private landscape areas for a period of 12 months following practical completion to ensure successful establishment. All stock deemed to be dead, dying or diseased within the 12 months defects period shall be replaced by the contractor at own cost.

All wildflower seed mixes are to be from a certified source with local provenance seed stock. Ground preparation to be as supplier's specification/ guidance. Sowing

The contractor should factor in 12 months of repeat visits, sufficient for the establishment and aftercare of all planting. None private areas can be identified for each site. Private plot landscaping will be handed over to the householders as and when each house is occupied, the site will be responsible for watering until handover.

All planting areas are to be kept weed free by hand weeding unless otherwise specified. Providing adequate mulch, as specified, should aid this. Mulch should also be 6.2 Litter Clearance

All areas are to be kept litter free.

otherwise stated and work into top 50mm during final cultivation.

Watering to planted areas is to be undertaken as necessary to ensure plants become established All trees and shrubs are to be watered thoroughly, to full ground capacity, immediately after planting and before the application of mulch. The landscape contractor shall allow for provision of all equipment to complete this initial watering, using water supply point as directed on site. Each tree is to receive at least 30 gallons when watered.

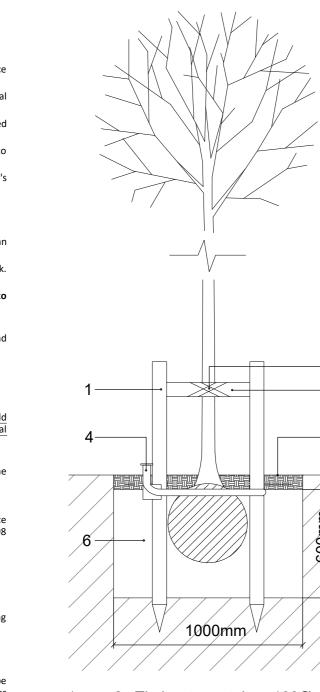
During maintenance visits, watering should take place as required. Watering visits should be factored in within the 12 months defects period, especially during times of prolonged dry weather. 6.4 Checking Ties All tree ties and stakes are to be checked, adjusted (if too loose, too tight or if chaffing is occurring) and replaced if damaged or missing. Any broken stakes are to be

6.5 Formative Pruning Any damaged shoots/branches are to be pruned back to healthy wood. Plants are to be pruned in accordance with good horticultural practice to maintain healthy well-shaped specimens. Shrubs grown for their coloured stems, such as Cornus, are to be cut back each spring to encourage new growth. All hedges are to be clipped to help form hedge to dimensions on drawing/ Management Report. Cut back off pavement & kept to a maximum height of 1.2m unless specified otherwise.

When newly turfed & seeded areas reach 50mm they should be lightly rolled and cut to a height of 40mm. All arising's shall be removed. Any bare patches shall be made good at this time. Lawn areas should then be cut at appropriate intervals during the growing season to maintain a 40mm high sward. Watering, weeding and repair of all erosion and settlement with re-seeding or turfing shall be undertaken as required to establish a uniform and healthy stand of grass.

PROPOSED TREE PLANTING DETAIL

- Plot Trees in Soft Landscaping



2x Timber tree stake - 100Ø x 1.8m long (tanalised)

with spacer and buckle (buckle end to be nailed to brace) FSC Timber cross brace * Irrigation System - nail to stake with 50mm galvanised nails.

Adjustable plastic / rubber tie

above mulch level Mulch layer - 75mm Ornamental Bark Nuggets 15-65mm

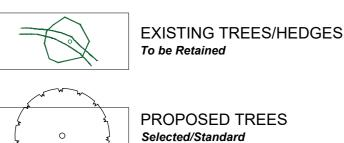
Topsoil, compost and fertiliser Base of tree pit to remain undisturbed, sides scarified

Ensure filler cap finishes slightly

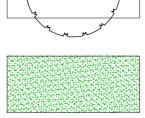
NOTE: Secure at a height no more than $\frac{1}{3}$ of the total height of the tree above ground when

NOTE: Where trees are within 5m of roads and services and within with root deflecting ribs, is to be installed in accordance with manufacturers instructions. Barrier is to be adjacent to the surface or service route to provide maximum rooting area.

EXISTING TREES/HEDGES



See Schedule



WILDFLOWER MEADOW Special General Purpose Meadow Mixture Emorsgate EM3 sown at 4 g/m² (Existing grassland to be retained and managed. Where



SEASONAL WETLANDS Meadow Mixture for Seasonally Wet soils Emorsgate EM8 sown at 4 g/m²



PLANTING SCHEDULE PROPOSED TREES - Heavy Standard Number Abbreviation Species Gir Salix caprea 12-14cm 350-425cm Heavy Standard: 5 brks: 3x: RB: Clear Stem 175-200cm Tilia cordata 12-14cm 350-425cm Heavy Standard: 5 brks: 3x: B: Clear Stem 175-200cm PROPOSED TREES - Selected Standard 10-12cm 300-350cm 45L Selected Standard: 4 brks: C: Clear Stem 175-200cm Prunus 'Snow Goose' Tilia cordata 'Greenspire'10-12cm300-350cm 35-45L Selected Standard: 4 brks: C: Clear Stem 175-200cm PROPOSED TREES - Standard CECAMST Acer campestre 'Streetwise' 8-10cm 250-300cm 25-35L Standard: 3 brks: C: Clear Stem 175-200cm 8-10cm 250-300cm 35-45L Standard: 4 brks: C: Clear Stem 175-200cm Betula utilis jacquemontii Liquidambar styraciflua 'Worplesdon' 8-10cm 250-300cm 35-45L Standard: 3 brks: C: Clear Stem 175-200cm Malus baccata 'Street Parade' 8-10cm 250-300cm 25-35L Standard: 3 brks: C: PRUSUAUR Prunus x subhirtella 'Autumnalis Rosea' 8-10cm 250-300cm 25-35L Standard: 3 brks: C: Clear Stem 175-200cm Alisma plantago-aquatica 50cc min. 5/m² Established Root min. 2-3 Months: Sept to April planting Caltha palustris 50cc min. 5/m² Plug: Established Root min. 2-3 Months: Sept to April planting: British Native-origin: 50cc min. 5/m² Plug: Established Root min. 2-3 Months: Sept to April planting: British Native-origin: Iris pseudacorus Juncus effusus 50cc min. 5/m² Plug: Established Root min. 2-3 Months: Sept to April planting: British Native-origin: Juncus inflexus 50cc min. 5/m² Plug: Established Root min. 2-3 Months: Sept to April planting: British Native-origin: Lythrum salicaria 50cc min. 5/m² Plug: Established Root min. 2-3 Months: Sept to April planting: British Native-origin: 50cc min. 5/m² Plug: Established Root min. 2-3 Months: Sept to April planting: British Native-origin: Mentha aquatica Myosotis scorpioides 50cc min. 5/m² Plug: Established Root min. 2-3 Months: Sept to April planting: British Native-origin: C Ranunculus lingua Keresley Rugby Football L Twrs Club Ppg Sta covered)

2 No.MALBASPSt

1 No.ACECAMSTSt

THIS DRAWING IS TO BE READ IN CONJUNCTION WITH SEPERATE GROUP / SITE SPECIFIC CONSTRUCTION NOTES AND MATERIALS SPECIFICATION.

DRAWING NOTES All tree and shrub locations and species must be taken into consideration by the project Structural Engineer to ensure that foundation design accords with the specifications set out

in Chapter 4 of the NHBC Standards.

The landscape Contractor must ensure that plant material is planted in the locations shown and with NO SUBSTITUTIONS made without consulting the Group Landscape Design Department. It is the Landscape Contractor's responsibility to ensure that all underground services have been located and identified in advance of tree pit excavation so that no services are damaged or compromised by tree planting. Any changes to tree positions, species or specifications must be approved by the Group Landscape Design Department. Underground service strips are to be kept free of all plant material Contractors must comply with all Health and Safety regulations and be aware of project/site specific information including

referring to the information set out in the

CDM drawings.

Keresley Newland

2 No.TILCOGRSs

2 No.BETUTJSt

3 No.PRUSNGSs

1 No.TILCOGRSs

1 No.PRUSNGSs

1 No.PRUSNGSs

1 No.PRUSNGSs (

1 No.PRUSNGSs

1 No.PRUSNGSs

1 No.TILCOGRSs

1 No.PRUSUAURSt

1 No.PRUSNGSs

1 No.PRUSNGSs

1 No.PRUSNGSs

1 No.PRUSNGSs-

1 No.PRUSNGSs

1 No.PRUSNGSs

1 No.PRUSUAURSt

2 No.ACECAMSTSt

2 No.PRUSUAURSt

No.PRUSUAURSt

2 No.BETUTJSt

2 No.ACECAMSTS

2 No.BETUTJSt

1 No.PRUSNGSs

1 No.SALCAPHS

1 No.LIQSTWSt

1 No.PRUSNGSs


1 No.PRUSNGSs

-1 No.PRUSNGSs

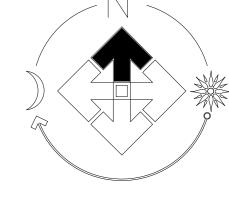
-1 No.PRUSNGSs


No.SALCAPHs

CDM LEGEND



procedures are being correctly followed in relation





Bennetts Road North, Keresley Coventry

Infrastructure Landscaping

J.S.BLOOR (SERVICES) LIMITED AND MAY NOT BE REPRODUCED OR AMENDE EXCEPT BY WRITTEN PERMISSION. NO LIABILITY WILL BE ACCEPTED FOR



EMxxx-LS-008e